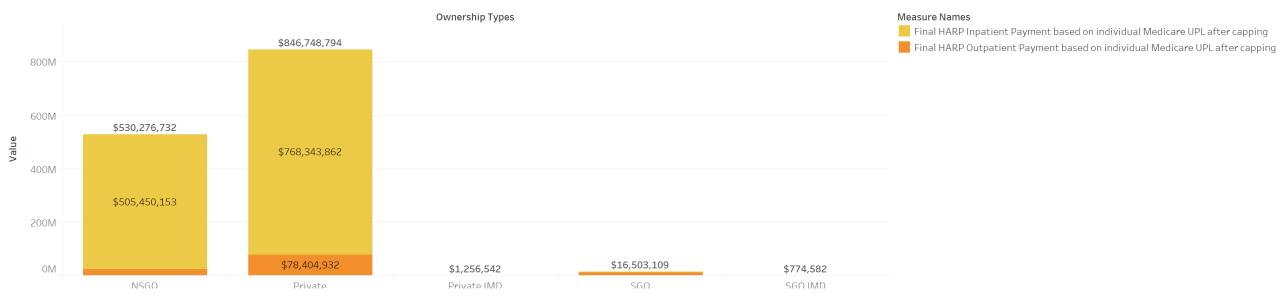
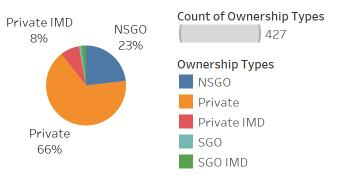
Final HARP by Individual Medicare UPL Posting 9-2021

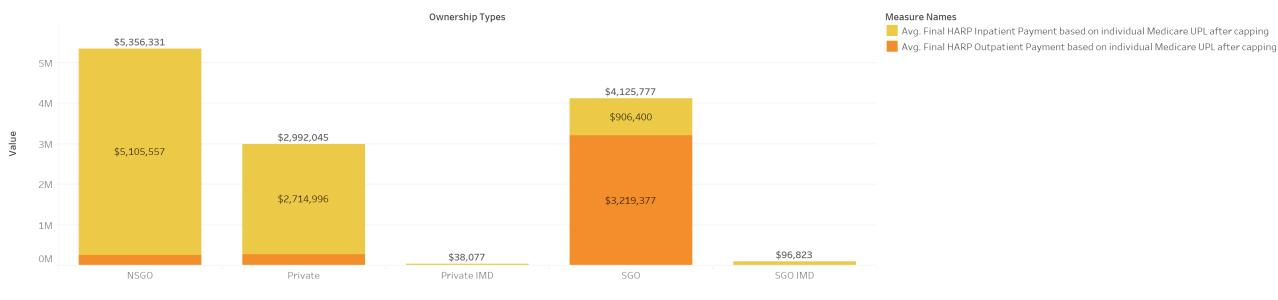


Individual Medicare UPL - Estimated Final HARP Payments by Class

Count of Hospitals

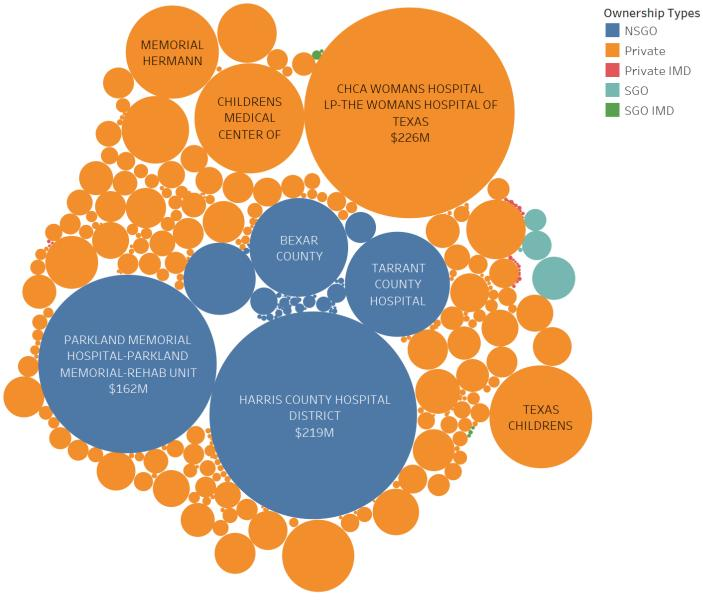


Ownership Types and % of Total Count of HARP Payment Model (2). Color shows details about Ownership Types. Size shows count of Ownership Types. The marks are labeled by Ownership Types and % of Total Count of HARP Payment Model (2).



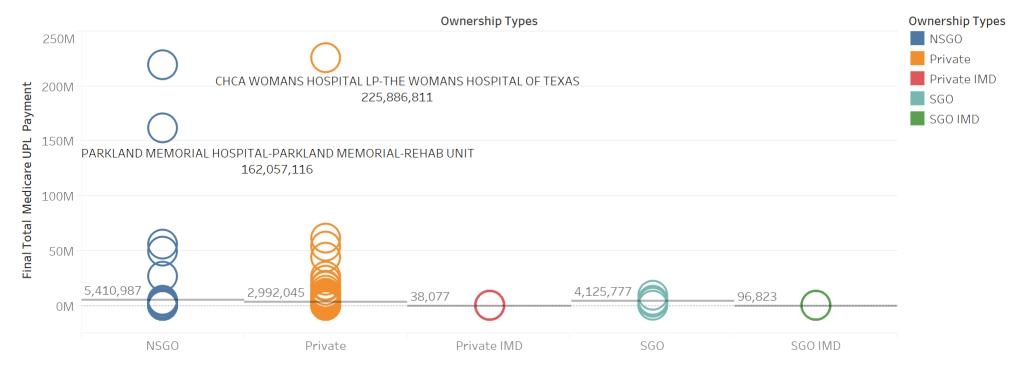
Individual Medicare UPL - Estimated Final Average Payments by Class

Avg. Final HARP Inpatient Payment based on individual Medicare UPL after capping and Avg. Final HARP Outpatient Payment based on individual Medicare UPL after capping for each Ownership Types. Color shows details about Avg. Final HARP Inpatient Payment based on individual Medicare UPL after capping and Avg. Final HARP Outpatient Payment based on individual Medicare UPL after capping. The marks are labeled by Avg. Final HARP Inpatient Payment based on individual Medicare UPL after capping and Avg. Final HARP Outpatient Payment based on individual Medicare UPL after capping. Individual Medicare UPL - Estimated Final Payments by Hospital

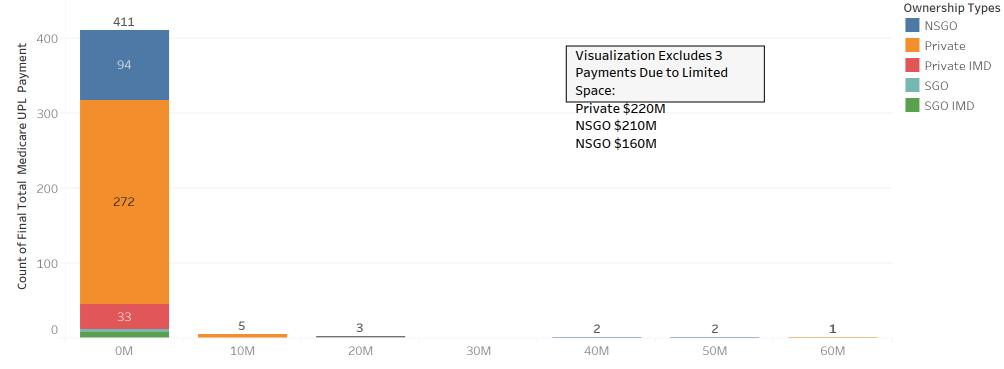


Provider Name and sum of Final Total Medicare UPL Payment. Color shows details about Ownership Types. Size shows sum of Final Total Medicare UPL Payment. The marks are labeled by Provider Name and sum of Final Total Medicare UPL Payment.

Individual Medicare UPL - Estimated Final Payments Compared to Average



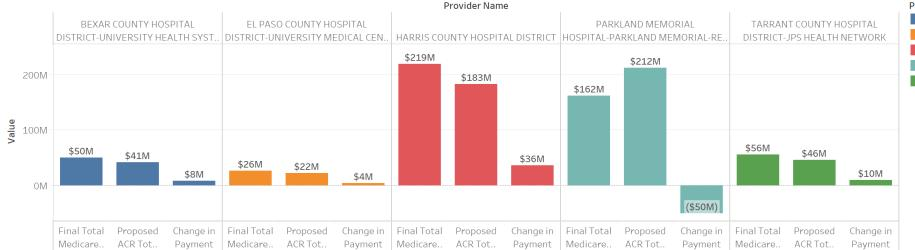
Sum of Final Total Medicare UPL Payment for each Ownership Types. Color shows details about Ownership Types. The marks are labeled by Provider Name and sum of Final Total Medicare UPL Payment. Details are shown for Provider Name.



Individual Medicare UPL - Histogram of Estimated Final HARP Payments

Count of Final Total Medicare UPL Payment for each Total Medicare UPL Payment (bin) 2. Color shows details about Ownership Types. The marks are labeled by count of Final Total Medicare UPL Payment. The data is filtered on Provider Name, which keeps 426 of 426 members. The view is filtered on Total Medicare UPL Payment (bin) 2, which excludes 160000K, 210000K and 220000K.

Big 5 Urban Hospitals Final Changes



Final Total Medicare UPL Payment, Proposed ACR Total Payment Option and Change in Payment for each Provider Name. Color shows details about Provider Name. The view is filtered on Provider Name, which keeps BEXAR COUNTY HOSPITAL DISTRICT-UNIVERSITY MEDICAL CENTER OF EL PASO, HARRIS COUNTY HOSPITAL DISTRICT, PARKLAND MEMORIAL HOSPITAL-REAB UNIT and TARRANT COUNTY HOSPITAL DISTRICT-UNIVERSITY MEDICAL CENTER OF EL PASO, HARRIS COUNTY HOSPITAL DISTRICT,

Provider Name

- BEXAR COUNTY HOSPITAL DISTRICT-UNIVERSITY HEALTH SYSTEM
- EL PASO COUNTY HOSPITAL DISTRICT-UNIVERSITY MEDICAL CENTER OF EL PASO
- HARRIS COUNTY HOSPITAL DISTRICT
- PARKLAND MEMORIAL HOSPITAL-PARKLAND MEMORIAL-REHAB UNIT
- TARRANT COUNTY HOSPITAL DISTRICT-JPS HEALTH NETWORK

Individual Medicare UPL - Final Top 25 Largest Payment Changes (Increases)

Provider Name	Ownership Types		Change in Payme	ent
CHCA WOMANS HOSPITAL LP-THE WOMANS HOSPIT	Private	125,035,982		
HARRIS COUNTY HOSPITAL DISTRICT	NSGO	36,075,508	246.000	10514
DAY SURGERY AT RENAISSANCE LLC-DOCTORS HOSP	Private	13,039,970	346,808	125M
CHILDRENS MEDICAL CENTER OF DALLAS-CHILDREN	Private	11,401,400		
SAINT JOSEPH MEDICAL CENTER	Private	9,931,149		
TARRANT COUNTY HOSPITAL DISTRICT-JPS HEALTH	NSGO	9,660,653		
BEXAR COUNTY HOSPITAL DISTRICT-UNIVERSITY HE	NSGO	8,139,804		
MISSION HOSPITAL INC-MISSION REGIONAL MEDICA.	Private	4,563,902		
EL PASO COUNTY HOSPITAL DISTRICT-UNIVERSITY M	NSGO	4,201,493		
KNAPP MEDICAL CENTER	Private	2,970,967		
HOUSTON NORTHWEST OPERATING COMPANY LLC-H	Private	2,111,676		
CHRISTUS SANTA ROSA HEALTH CARE CORPORATIO	Private	1,774,491		
CHI ST LUKES HEALTH BAYLOR COLLEGE OF MEDICIN.	Private	1,592,784		
SETON FAMILY OF HOSPITALS-DELL SETON MEDICAL	Private	1,353,161		
CYPRESS FAIRBANKS MEDICAL CENTER	Private	987,295		
HARLINGEN MEDICAL CENTER LP-	Private	965,988		
SOUTHWEST GENERAL HOSPITAL LP-SOUTHWEST GE.	Private	858,282		
METHODIST HOSPITALS OF DALLAS-METHODIST DAL		811,673		
BAPTIST HOSPITALS OF SOUTHEAST TEXAS-MEMORI	Private	604,501		
CHRISTUS SPOHN HEALTH SYSTEM CORPORATION-C		571,957		
SCOTT AND WHITE MEMORIAL HOSPITAL-SCOTT AND	Private	488,656		
MEMORIAL HERMANN HOSPITAL SYSTEM-MHHS NO	Private	487,606		
HOUSTON METHODIST ST CATHERINE HOSPITAL-HO	Private	481,755		
UT MD ANDERSON CANCER CENTER	SGO	442,525		
SHERMAN GRAYSON HOSPITAL LLC-SHERMAN GRAY	Private	346,808		

Sum of Change in Payment broken down by Provider Name and Ownership Types. Color shows sum of Change in Payment. The marks are labeled by sum of Change in Payment. The view is filtered on Provider Name, which keeps 25 of 426 members.

Individual Medicare UPL - Final Top 25 Largest Payment Changes (Decreases)

Provider Name	Ownership Types		Change in Payment	
COLUMBIA VALLEY HEALTHCARE SYSTEMS LP-VALLE	Private	-2,055,381	enangenni	aymone
EL PASO CHILDRENS HOSPITAL-	Private	-2,105,697		
CHCA CLEAR LAKE LP-HCA HOUSTON HEALTHCARE C	Private	-2,137,793	-50M	-2,055,381
TENET HOSPITALS LIMITED-THE HOSPITALS OF PROV	Private	-2,155,070		
TEXAS HEALTH ARLINGTON MEMORIAL HOSPITAL-	Private	-2,187,130		
COLUMBIA MEDICAL CENTER OF ARLINGTON SUBSID	Private	-2,217,467		
THE METHODIST HOSPITAL	Private	-2,480,993		
VHS SAN ANTONIO PARTNERS LLC-BAPTIST MEDICAL.	Private	-2,582,185		
METHODISTS CHILDRENS HOSPITAL-COVENANT CHIL.	Private	-2,834,036		
TEXAS HEALTH PRESBYTERIAN HOSPTAL PLANO-	Private	-3,462,339		
TEXAS HEALTH PRESBYTERIAN HOSPITAL DALLAS-TE	Private	-3,724,882		
VHS HARLINGEN HOSPITAL COMPANY LLC-	Private	-3,746,415		
EL PASO HEALTHCARE SYSTEM LTD-LAS PALMAS ME	Private	-3,875,794		
ST DAVIDS COMMUNITY HOSPITAL-ST DAVIDS MEDIC.	Private	-4,787,814		
SETON FAMILY OF HOSPITALS-SETON MEDICAL CENT	Private	-5,411,336		
COLUMBIA MEDICAL CENTER OF PLANO LP-MEDICAL	Private	-5,595,594		
UNIVERSITY MEDICAL CENTER	NSGO	-6,274,517		
DRISCOLL CHILDRENS HOSPITAL	Private	-6,608,303		
METHODIST HOSPITAL	Private	-6,852,189		
TEXAS HEALTH HARRIS METHODIST HOSPITAL FORT	Private	-7,089,780		
MCALLEN HOSPITALS LP-EDINBURG HOSPITAL REHAB	Private	-7,897,397		
COLUMBIA HOSPITAL MEDICAL CITY DALLAS, SUBSID	Private	-11,122,189		
SETON HEALTHCARE-DELL CHILDRENS MEDICAL CEN	Private	-18,885,974		
COOK CHILDREN'S MEDICAL CENTER-	Private	-19,256,273		
PARKLAND MEMORIAL HOSPITAL-PARKLAND MEMO	NSGO	-49,936,874		

Sum of Change in Payment broken down by Provider Name and Ownership Types. Color shows sum of Change in Payment. The marks are labeled by sum of Change in Payment. The view is filtered on Provider Name, which keeps 25 of 426 members.